



IINWALLAND IINCEILING

WHICH SERIES SUITS YOU?





909 SERIES

Premium series, Metal grille frameless, Membrane material: ceramic, Pivoting ceramic tweeter system



805 SERIES

Mid-range series,
Metal grille with discreet white frame,
Cone material: aluminium,
Pivoting aluminium tweeter system



403 SERIES

Entry-level series, Baffle with enclosing white rim, Cone material: polypropylene, Pivoting soft dome tweeter



855 SERIES

100 volt / 70 volt loudspeaker, Metal grille with discreet white frame, Cone material: aluminium, Pivoting aluminium tweeter system



909 SERIES

The premium models of the 909 series are, like all our in-wall speakers, 2-way systems and round off the range of our in-wall and in-ceiling speakers at the top. Reference technology, membrane material made of **high-quality ceramics** and an **elegant, frame-less front grille** are the features of our Premium series.

· Pivoting ceramic Tweeter

INSTALLATION

- · Ceramic mid / bass system
- Tweeter level adjustment for optimised room acoustics
- · Metal grille individually paintable
- · Frameless metal grille with magnetic fixing
- · Easy ceiling mounting thanks to Easy-Lock technology
- Gold-plated Easy-Link terminals for stable connection of speaker cables
- · Mounting templates included for easy installation
- InCeiling 969 Outdoor: splash-proof and suitable for humid rooms
- Optional accessories:
 Mounting frame for solid walls
 (ER 8, ER 6, ER 4, ER 4 LCR)



InWall 989	
$W \times H \times D$	27 × 37 × 11 cm
Installation cutout	24 × 35 cm
Installation depth	10 cm
Optional accessories	ER 8
Colour	0



InWall 949	
$W \times H \times D$	18 × 26 × 8 cm
Installation cutout	16 × 24 cm
Installation depth	8cm
Optional accessories	ER 4
Colour	0



InWall 949 LCR	
$W \times H \times D$	39 × 18 × 8 cm
Installation cutout	37 × 16 cm
Installation depth	7 cm
Optional accessories	ER 4 LCR
Colour	0



InCeiling 989	
Diameter (Ø)	28 cm
Installation cutout	25 cm
Installation depth	10 cm
Colour	0



InCeiling 969	
Diameter (Ø)	24 cm
Installation cutout	21cm
Installation depth	9cm
Colour	0



InCeiling 969 Outdoor		
Diameter (Ø)	24 cm	
Installation cutout	21 cm	
Installation depth	9cm	
Colour	0	



InCeiling 949	
Diameter (Ø)	18 cm
Installation cutout	16 cm
Installation depth	7 cm
Colour	0



InCeiling 949-16	
Diameter (Ø)	18cm
Installation cutout	16cm
Installation depth	8cm
Colour	0



805 SERIES

Our 805 Series InWall and InCeiling speakers feature a metal grille with a discreet frame that is **invisibly held in place by magnets**. In addition, an **aluminium tweeter system** that can be adjusted in dispersion angle and reproduction level, and a **woofer system** with aluminium cone and powerful magnetic drive.

- · Pivoting aluminium tweeter
- · Aluminium mid / bass system
- Tweeter level adjustment for optimised room acoustics
- · Metal grille individually paintable
- · Discreetly framed metal grille with magnetic fixing
- · Easy ceiling mounting thanks to Easy-Lock technology
- Gold-plated Easy-Link terminals for stable connection of speaker cables
- Mounting templates included for easy installation
- InCeiling 865 DT: with dual tweeter system for stereo reproduction
- Optional accessories:
 Mounting frame for solid walls
 (ER 8, ER 6, ER 4, ER 4 LCR)




InWall 885	;	
$W \times H \times D$	28 × 38	3 × 11 cm
Installation cutout	24	4 × 35 cm
Installation de	epth	10 cm
Optional accessories		ER 8
Colour		0



InWall 865			
$W \times H \times D$	24 ×	33 × 10 cı	m
Installation cutout		24 × 35 cı	m
Installation de	pth	9 cı	m
Optional accessories		ER	6
Colour		(2







InWall 845 LCR		
W×H×D 40	0 × 19 × 8 cm	
Installation cutout	37 × 16 cm	
Installation depth	7 cm	
Optional accessories	ER 4 LCR	
Colour	0	



InCeiling 885	
Diameter (Ø)	29 cm
Installation cutout	25 cm
Installation depth	10 cm
Colour	С



InCeiling 865 DT		InCeiling 865
Diameter (Ø)	25 cm	Diameter (Ø)
Installation cutout	21 cm	Installation cutout
Installation depth	9cm	Installation depth
Colour	0	Colour



25 cm 21 cm

9 cm

InCeiling 845	
Diameter (Ø)	19 cm
Installation cutout	16 cm
Installation depth	8cm
Colour	0









InWall 443 LCR	_
$W \times H \times D$	40 × 19 × 8 cm
Installation cutout	37 × 16 cm
Installation depth	7 cm
Optional accessories	ER 4 LCR
Colour	0

403 SERIES

The models of the 403 series are for sound purists and represent the **entry into the** world of Canton built-in speakers. Solid chassis technology made of **polypropylene** with pivoting fabric tweeter systems allow the sound to be adapted to the chosen installation location. The long-stroke polypropylene woofer systems guarantee **high** level stability for any application.

- · Pivoting soft dome tweeter system
- · Polypropylen mid / bass system
- Tweeter level adjustment for optimised room acoustics
- · Metal grille individually paintable
- · Pluggable metal grille with discreet Canton logo
- · Baffle with enclosing white rim
- · Easy-Link terminals for stable connection of speaker cables
- · Easy ceiling mounting thanks to Easy-Lock technology
- · Mounting templates included for easy installation
- Optional accessories:
 Mounting frame for solid walls
 (ER 4, ER 4 LCR)



InCeiling 463	
Diameter (Ø)	24 cm
Installation cutout	21 cm
Installation depth	9cm
Colour	0



InCeiling 443	
Diameter (Ø)	20 cm
Installation cutout	17 cm
Installation depth	8 cm
Colour	0





The models of the 855 series are In-Ceiling loudspeakers with 100 volt / 70 volt technology. The built-in speakers with high-quality ceramic as chassis material are available in three versions: without fire basket as well as 2 versions with integrated rear fire basket. Underneath the magnetically held metal grille, there is a switch for adjustment to the amplifier. Power gradations can be set by hand – 100 W, 50 W and 25 W in 100 volt operation as well as the switch position 8 Ohm for private use.

- · Ceramic tweeter-system
- · Ceramic mid / bass system
- · Discreetly framed metal grille with magnetic fixing
- · Metal grille individually paintable
- · Easy ceiling mounting thanks to Easy-Lock technology
- · Switchable power gradations
- · Phoenix plug for connecting to other loudspeakers
- InCeiling 855 T: Without fire basket
- · InCeiling 855 T-BC 7: With discreet fire basket
- · InCeiling 855 T-BC 15: With large fire basket



InCeiling 855 T	
Diameter (Ø)	29 cm
Installation cutout	27 cm
Installation depth	9 cm
Colour	0



InCeiling 855 T-BC 7	
Diameter (Ø)	29 cm
Installation cutout	27 cm
Installation depth	12 cm
Colour	0



InCeiling 855 T-BC 15	
Diameter (Ø)	29 cm
Installation cutout	27 cm
Installation depth	23 cm
Colour	0





With their **flat design** of less than 10 centimetres in depth, the models of the Atelier series **can be hung on the wall like a picture** and are **fully-fledged hifi speakers**. Installation is particularly easy thanks to the wall bracket integrated in the housing. If you prefer an even flatter and more discreet design, **you can integrate the speakers into the wall** using the installation kit supplied. The speakers then stand out from the wall by **only two centimetres** and only the classic fabric cover with the **satin-finish lacquered frame** remains visible.

- · Aluminium chassis in the bass and midrange
- · Aluminium-manganese tweeter system
- · Flat cabinet design
- Integrated wall bracket for OnWall installation
- Mounting kit for InWall installation
- · Installation depth: < 10 cm
- · Decorative front, removable
- · Sound-neutral fabric cover, removable







 Atelier 1100

 W × H × D
 33 × 115 × 10 cm

 Colour
 ●

Atelier 1150 Cente	er
$W \times H \times D$	115 × 33 × 10 cm
Colour	$\bigcirc lacktriangle$

Atelier 900	
$W \times H \times D$	25 × 95 × 9 cm
Colour	\bigcirc $lacktriangle$










Atelier 750 Center	
$W \times H \times D$	75 × 26 × 10 cm
Colour	$\bigcirc lacktriangle$








Atelier 550 Center	
$W \times H \times D$	57 × 22 × 9 cm
Colour	$\bigcirc lacktriangle$



Atelier 300	
$W \times H \times D$	33 × 33 × 9 cm
Colour	0





15 × 24 × 16 cm
Cantomount U
$\bigcirc lackbox{lack}$



Plus X.3	
$W \times H \times D$	12 × 20 × 13 cm
Optional accessories	Cantomount U
Colour	$\bigcirc lackbox{lack}$



Plus MX.3	
W×H×D	9 × 12 × 10 cm
Optional accessories	Cantomount U
Colour	$\bigcirc lackbox{lack}$



AM 5 – Aktivmonitor	
$W \times H \times D$	14 × 24 × 16 cm
Optional accessories	Cantomount U
Colour	$\bigcirc lackbox{lack}$



Pro X.3	
$W \times H \times D$	12 × 20 × 13 cm
Optional accessories	Cantomount U
Colour	$\bigcirc lackbox{lack}$



Pro XL.3	
$W \times H \times D$	15 × 24 × 16 cm
Optional accessories	Cantomount U
Colour	$\bigcirc lacktriangle$

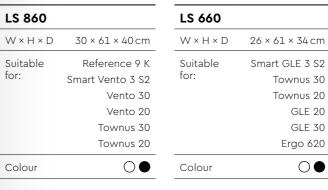
SPECIAL SPEAKERS

Whether AM 5, Plus or Pro series: our compact special loudspeakers have **many areas of application**. They are ideal for use as **monitor**, **stereo or effect speakers** and can be easily mounted on a wall. **Technically mature speaker chassis** and skilful sound tuning guarantee **long-lasting listening pleasure** with the best Canton sound.

- · Aluminium tweeter system
- · Chassis with aluminium cone
- · Robust metal grille as front cover
- · Space-saving alternative in hifi quality
- Plus Series: matching Cantomount U wall bracket
- · AM 5: professional studio monitor
- Pro Series: moisture-resistant, corrosionfree aluminium grille
- · Pro Series: ideal for outdoor use
- · Pro Series: with swivelling universal bracket









LS 250.2	
$W \times H \times D$	9 × 12 × 10 cm
Suitable for:	Movie 2005.3 Movie 2050.3 CD 220.3 CD 250.3
Colour	•



S 90.3	
$W \times H \times D$	26 × 93 × 26 cm
Suitable or:	Movie 95 Movie 135 Movie 165
	MOVIE 103

Colour

 \bigcirc lacktriangle

ACCESSORIES

A **wide selection** of speaker stands sensibly rounds off the Canton range. Here you will find a suitable solution **for all compact speakers** and for the satellites of our Movie systems for free positioning in the home. For almost **all small speakers** that do not come with a wall mount, the **matching Cantomount U wall mount** is the right choice.

Speaker stands

- · Hidden cable routing
- · Height adjustable spikes
- Mounting plate with fixing holes

Cantomount U

- · Stable wall bracket for universal use of small loudspeakers
- · Swivel-mounted
- · Mounting material included



LS 3	
W×H×D	25 × 86 × 25 cm
Suitable for:	Smart Soundbox 3

Colour	$\bigcirc \bullet$



Cantomount U	
$W \times H \times D$	18 × 38 × 40 cm
Suitable for:	Smart Soundbox 3 AM 5 Plus X.3
	Plus XL.3 Pro X.3 Pro XL.3
Colour	$\circ lacktriangle$



ER 8 *	
$W \times H \times D$	10 × 36 × 28 cm
Suitable for:	InWall 989 InWall 885
Colour	$\bigcirc lacktriangle$

^{*} You can find more mounting frame models on our website.